Timely Intervention, Monitoring and Education MATTERS in Multiple Sclerosis (TIME MATTERS in MS): developing a globally applicable quality improvement tool

Jeremy Hobart,¹ Helmut Butzkueven,² Jodi Haartsen,³ Timothy Vollmer,⁴ Tjalf Ziemssen,⁵ Thirusha Lane⁶ and Gavin Giovannoni⁷

¹Plymouth University Peninsula Schools of Medicine and Dentistry, Plymouth, UK; ²Alfred Health and Eastern Health, Monash University, Melbourne, VIC, Australia; ³Eastern Health MS Service, Eastern Health, Melbourne, VIC, Australia; *Department of Neurology, University of Colorado Denver, Denver, CO, USA; ^sCenter of Clinical Neuroscience, University Hospital Carl Gustav Carus, Dresden, Germany; 6Clinical Research London, London, UK; 2Queen Mary University London, Blizard Institute, Barts and the London School of Medicine and Dentistry, London, UK



Background

- The multiple sclerosis (MS) community has widely endorsed a strategy to maximize lifelong brain health by minimizing delays in the MS care pathway.^{1,2}
- Recently, an international group of 21 MS neurologists defined **quality standards** for the timings of more than 20 key events in the MS care pathway.
 - They agreed timings to reflect acceptable, good and high-quality brain-health-focused care.3
- The present study aimed to:
 - develop the prototype for a quality improvement (QI) tool based on these global quality standards
- test the clinical usability and applicability of the tool in different healthcare settings.

Developing a QI tool for clinics

- MS healthcare professionals from MS clinics in three countries collaborated with a clinical trials specialist to formulate a prototype QI tool.
- The prototype QI tool, developed in an Excel workbook, included worksheets for user information, data input and report generation.
 - To develop the data input worksheet, we assessed the information required to measure the time taken to complete each step in the MS care pathway ('Quality standard'; Figure 1).3
 - On completion of the required fields, formulae embedded in the data input worksheet computed time intervals of interest, compared data with the quality standards and generated summary reports.
- MS healthcare professionals who were involved in this study provided feedback on the clinical usability of the tool.

Results: prototype QI tool

Treatment decisions

- The prototype QI tool comprised worksheets to provide information to the user, to input data from patient records and to display the summary reports (**Figure 2**).
 - Summary reports auto-populated when the required fields in the data input worksheet were completed.

The MS team should discuss the aims of treatment

with each patient within 2 weeks of MS diagnosis

Quality standard

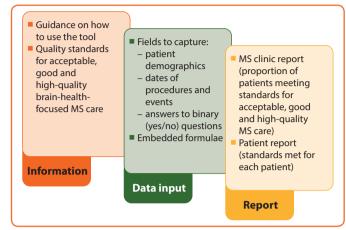


Figure 2. Schematic of the prototype quality improvement tool.

Testing the clinical usability of the QI tool

- An initial pilot study to trial the QI tool in a range of healthcare systems was carried out in three MS clinics:
 - Eastern Health (Australia)
 - University Clinic Carl Gustav Carus Dresden (Germany)
 - Plymouth University Peninsula Schools of Medicine and Dentistry (UK).
- An investigator at each participating MS clinic reviewed the medical records of 12 adults with MS who met the following inclusion criteria:
 - aged 18 years or older with a confirmed diagnosis of MS
- attended the MS clinic at least once during the study period.
- To obtain data relevant to each stage of the MS care pathway, the investigators specified that four different patient populations (Table 1) should each have three patient records extracted for the study period of 1 January 2016 to 30 June 2018.
 - For MS clinics in which there are no patients with relapsing–remitting MS who do not receive treatment with a DMT, the investigators extracted four patient records from each of the other three populations.
 - To minimize selection bias, investigators selected cases for review chronologically from a list of patients who attended the clinic during the study period.

Date of first discussion on aims

Data required

Date of diagnosis

of treatment

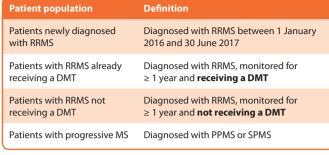


Table 1. Definitions used for patient populations.

 $DMT, disease-modifying\ the rapy; PPMS, primary\ progressive\ MS; RRMS, relapsing-remitting\ MS; and the property of the pro$ SPMS, secondary progressive MS.

Results: insights from the initial pilot study

- We found limited data on some of the events in the care pathway, which suggests that these events are not being documented systematically or that they do not occur in
 - Patients may be best-placed to provide accurate data on some of these standards (e.g. length of the initial appointment to discuss the implications of being diagnosed with MS).
- MS specialist nurses and administrative staff documented many of the routine events in the care pathway, highlighting the importance of the whole team in MS care.
- Users of the QI tool commented that detailed electronic patient records aided the identification of data requested in the tool.

Next steps: refining the QI tool

- Following data analysis, we will refine the QI tool to improve its clinical usability.
- We plan to conduct a larger pilot study using the refined QI tool; further refinements are expected before the tool is made available to MS clinics worldwide (Figure 3).

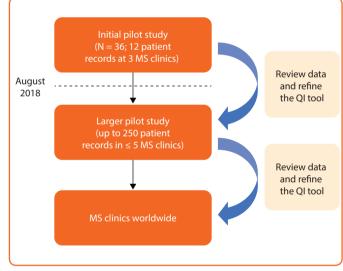


Figure 3. The proposed process to test and refine the quality improvement tool.

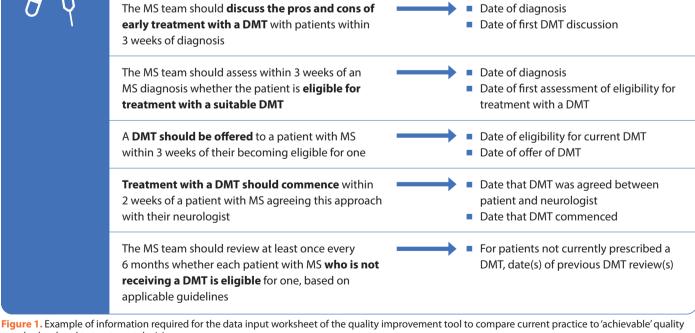
The dashed line indicates the stages completed by August 2018.

Conclusions

- MS healthcare professionals and a clinical trials specialist have developed a prototype QI tool that will enable MS clinics to compare their services with international quality standards for timely brain-health-focused MS care.3
- MS centres in Australia, Germany and the UK have successfully piloted the prototype tool; investigators at participating clinics are analyzing local results to identify areas for improvement.
- Pending further testing, we anticipate that a refined version of this tool will help MS clinics worldwide to bring about improvements in patient care.

References

- Giovannoni G et al. Mult Scler Relat Disord 2016;9 Suppl 1:S5–S48.
- MS Brain Health endorsements. Available from: http://www.msbrainhealth.org/ our-global-reach/endorsements (Accessed 3 September 2018).
- Hobart J et al. Expert consensus on standards for multiple sclerosis care: preliminary results from a modified Delphi process [poster]. Presented at the 7th joint ECTRIMS-ACTRIMS meeting, 25-28 October 2017, Paris, France



standards related to treatment decisions

DMT, disease-modifying therapy

Disclosures

J Hobart has received consulting fees, honoraria, support to attend meetings or research support from Acorda, Asubio, Bayer Schering, Biogen Idec, F. Hoffmann-La Roche, Genzyme, LORA Group, MedDay Pharmaceuticals, Merck Serono, Novartis, Oxford Health Policy Forum, Oxford PharmaGenesis and Teva. H Butzkueven has received personal fees from Biogen, Merck, Novartis, Oxford Health Policy Forum, Oxford PharmaGenesis and Teva, and research support from Biogen and Novartis. J Haartsen has received consulting fees from Biogen, Merck and Roche. T Vollmer has received compensation for acting as a consultant, speaker or advisory board member for Academic CME, Alcimed, Anthem Blue Cross, Biogen Idec, CellGene, Dleara Lawyers, Epigene, Genentech/Roche, GLG Consulting, Novartis, Ohio Health, Oxford Health Policy Forum, Oxford PharmaGenesis, Rocky Mountain MS Center, Teva Neuroscience, TG Therapeutics and Topaz Therapeutics, and has received research support from Actelion, Biogen, NIH/NINDS, Novartis, Roche/Genentech, Rocky Mountain MS Center, Teva Neuroscience and TG Therapeutics, Inc. T Ziemssen has received grants and personal fees from Biogen, Novartis, Sanofi and Teva, and personal fees from Almirall, Bayer, Merck, Oxford Health Policy Forum and Roche. T Lane is the Director of Clinical Research London Ltd and has received fees from Oxford Health Policy Forum. G Giovannoni has received consulting fees from AbbVie, Almirall, Atara Biotherapeutics, Biogen, Celgene, GlaxoSmithKline, MedDay Pharmaceuticals, Merck and Company (US), Merck Group (Europe), Novartis, Oxford Health Policy Forum, Oxford PharmaGenesis, Roche, Sanofi Genzyme, Synthon, Takeda, Teva Pharmaceutical Industries Ltd and UCB, and has received research support from Biogen, Sanofi Genzyme and Takeda.

Support for the preparation of this poster, and for other MS Brain Health activities and materials, has been provided by Oxford PharmaGenesis and Oxford Health Policy Forum, Oxford, UK, funded by grants from AbbVie, Actelion, Celgene and Sanofi Genzyme and by educational grants from Biogen, F. Hoffmann-La Roche and Merck KGaA, all of whom had no influence on the content



